Lincoln

1100 SERIES IMPINGER II – ELECTRIC

SINGLE BELT CONVEYORISED OVEN

Lincoln's 1100 Impinger II Electric Oven is a self-contained conveyorised mid-sized oven stackable up to three high. Designed for medium to large outputs requiring volume and consistent cooking results with minimal labour, with a small 991mm depth footprint.

Oven is easy to clean as a result of it's removable lift off door which allows removal of the conveyor and air distribution fingers from the front, ideal for tight spaces. The digital control panel is simple to use for adjusting speed and temperature.

Standard with FastBake™ technology which can reduce bake time by as much as 30% without increased noise levels or loss of product quality.

V model is the Ventless version, stackable up to 2 units high. Certified for operation without canopy in Australia.

STANDARD FEATURES

- Stackable up to three oven cavities high Ventless maximum of two
- 18" (457mm) wide oven with 56" (1422mm) long conveyor belt
- 28" (711mm) baking chamber
- Temperature adjustable from 121°C to 302°C
- · Conveyor speed is adjustable from 1:00 to 30:00 minutes cooking time
- · Front-loading access door with cool handle
- · Direct conveyor drive is powered by an AC motor
- Stainless Steel top, front and sides
- · Oven start-up/check-out by service agent included
- · Cooking direction is reversible via a switch at the rear of the oven
- Kit Codes contain 1 stand and take off shelf(s), refer to ordering guid

OPTIONAL FEATURES

High Stand 1120-1. Low Stand 1124-1. Take Off Shelf 1140.



Model Numbers	Qty	Description		
1100 Single Deck Kit				
1164-1-KIT		Standard Electric		

1164-1-KIT		Standard Electric	
1164V-1-KIT		Ventless Electric	
Contains: 1 Oven, High Stand 1120-1 and 1 End Stop			

1100 Double Deck Kit

1164-1-KIT		Standard Electric		
1164V-2-KIT		Ventless Electric		

Contains: 2 Oven, High Stand 1120-1 and 2 End Stops

1100 Triple Deck Kit

1164-3KIT		Standard Electric

Contains: 3 Oven, Lowh Stand 1124-1 and 3 End Stops

DIMENSIONS

1422W x 991D x 1067H mm (single deck) 1422W x 991D x 1511H mm (double deck) 1422W x 991D x 1575H mm (triple deck, non ventless)

Clearance: Rear:152mm Right side:610mm

PRODUCTION EXAMPLE PER DECK

Single deck: 63 x 9" pizzas/hour at 6:00

TECHNICAL DATA

Model **Power Supply** Output 10kW per deck

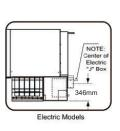
💋 Electric



SHIPPING DATA


Shipping dimensions (oven): 1500W x 1100D x 600H mm Shipping weight: 166kg

SPECIFICATIONS ARE SUBJECT TO CHANGE WITHOUT NOTICE.

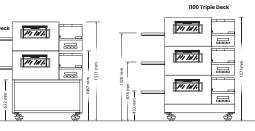


()

www.comcater.com.au



contactus@comcater.com.au





 (\boxtimes) 1100 SERIES IMPINGER II - ELECTRIC Specification Sheet Issue 002 | Issue Date: 01/02/2023